

# Thunderstorm Impacts on Wastewater System Operations

July 17, 2019



• Thunderstorms frequently occur in the afternoon and early evening during the late Spring and Summer months and their intensity and track are hard to predict





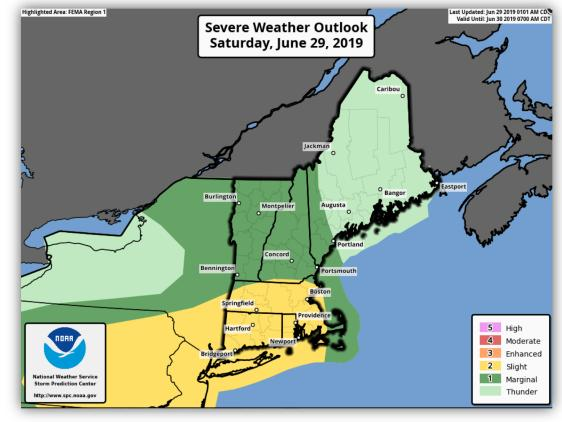
Precautionary staffing necessary due to the unpredictable nature of thunderstorms

- Operations staff required at:
  - 3 CSO Treatment Facilities (Prison Point, Cottage Farm and Somerville Marginal)
  - <sup>–</sup> 3 Northern Headworks (Chelsea Creek, Ward Street and Columbus Park)
  - 2 roving crews to respond to operational issues
- Maintenance staff stationed to address equipment issues in a timely manner at:
  - Chelsea Maintenance Facility, Chelsea Creek, Ward Street and Prison Point

# Severe Weather Outlook for June 29, 2019

National Weather Service Forecast:

- Thunderstorms and showers
- Chance of rain 60%



### Severe Thunderstorm Warning for Boston for Saturday June 29, 2019





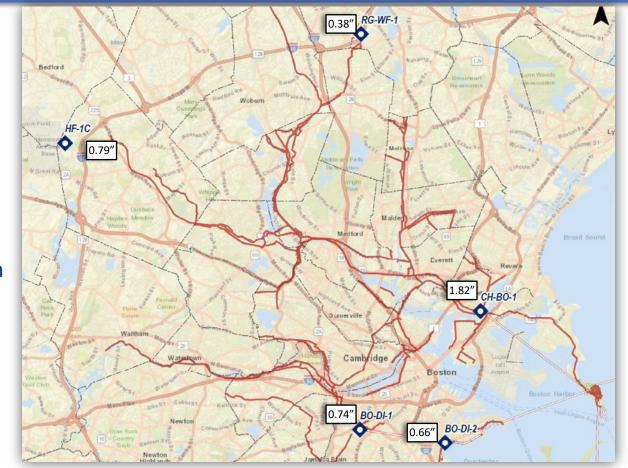
# **Rainfall Totals for June 29, 2019**

# JUNE 29<sup>th</sup> THUNDERSTORM

#### Measured Area Rainfall:

Hayes PS:	0.38 inches
Columbus Pk HW:	0.66 inches
Ward Street HW:	0.74 inches
Hanscom:	0.79 inches
Chelsea Creek HW:	1.82 inches

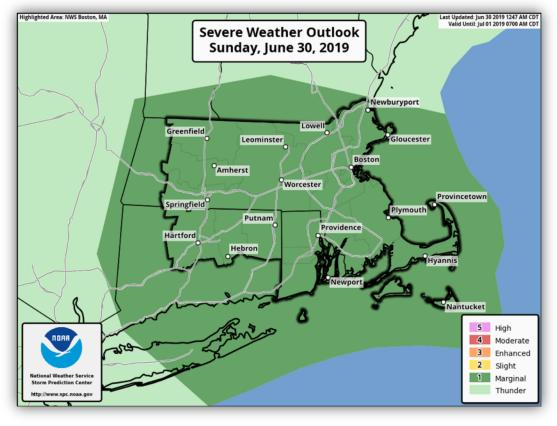
Chelsea Admin Building Rain Gauge registered an instantaneous rainfall rate of 12.26 in/hr at 4:30 pm



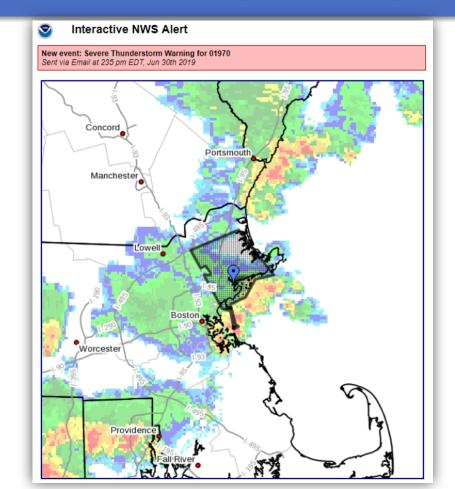
# Severe Weather Outlook for Sunday, June 30, 2019

#### National Weather Service Forecast:

- Thunderstorms and showers
- Chance of rain 80%



### Severe Thunderstorm Warning for Sunday, June 30, 2019

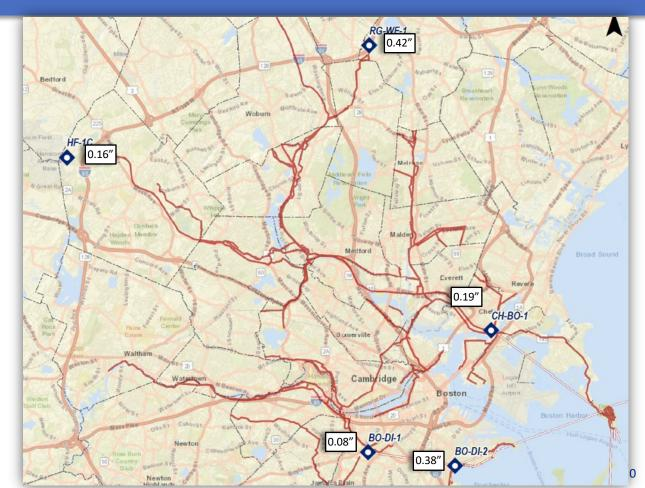


# **Rainfall Totals for Sunday, June 30, 2019**

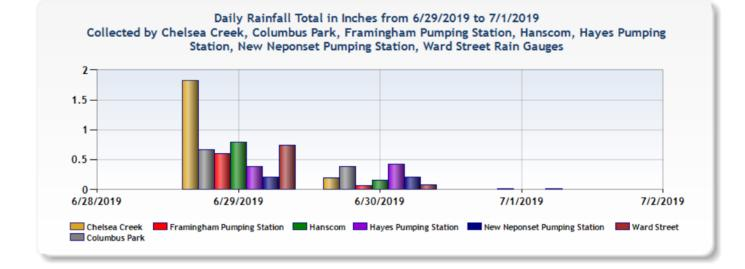
#### JUNE 30<sup>th</sup> THUNDERSTORM

#### Measured Area Rainfall:

Hayes PS:	0.42 inches
Columbus Pk HW:	0.38 inches
Ward Street HW:	0.08 inches
Hanscom:	0.16 inches
Chelsea Creek HW:	0.19 inches



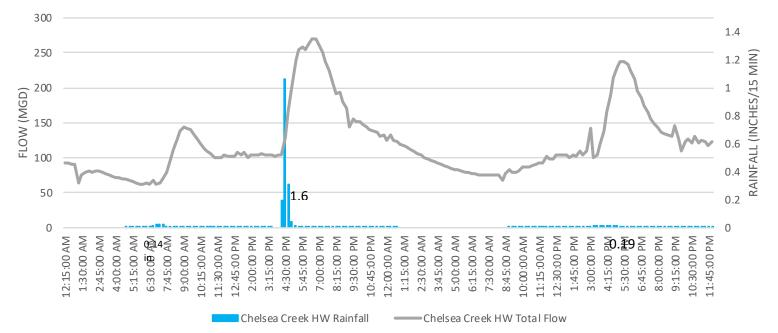
# **Rainfall Totals From June 29th to July 1st**



Date	Chelsea Creek	Columbus Park	Framingham Pumping Station	Hanscom	Hayes Pumping Station	New Neponset Pumping Station	Ward Street
6/29/2019	1.82	0.66	0.60	0.79	0.38	0.21	0.74
6/30/2019	0.19	0.38	0.07	0.16	0.42	0.21	0.08
7/1/2019	0.00	0.00	0.01	0.00	0.00	0.01	0.00
Total	2.01	1.04	0.68	0.94	0.80	0.43	0.82

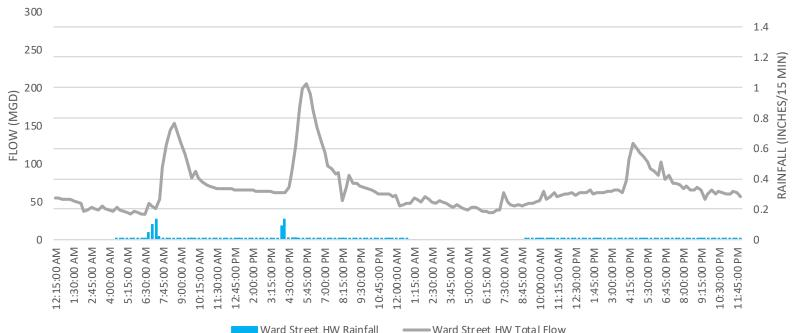


#### CHELSEA CREEK HEADWORKS FLOWS JUNE 29-30 2019





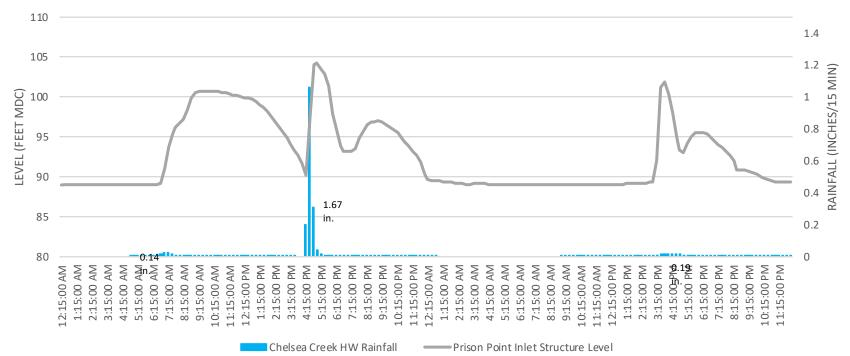
#### WARD STREET HEADWORKS FLOW JUNE 29-30 2019





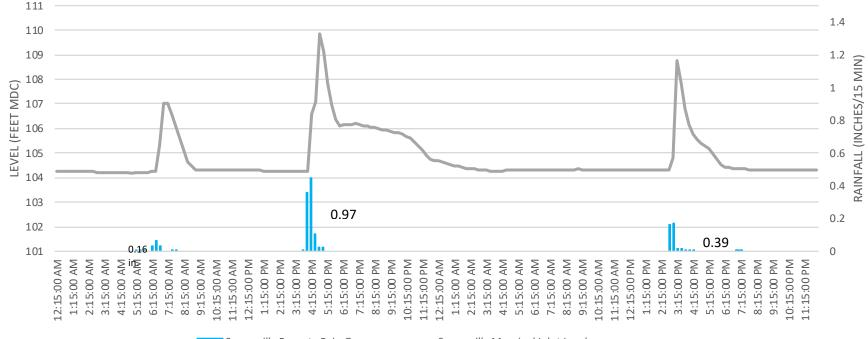
#### **Prison Point CSO Inlet Elevation**

#### PRISON POINT CSO INLET LEVEL JUNE 29-30 2019





#### SOMERVILLE MARGINAL CSO INLET LEVEL JUNE 29-30 2019



——Somerville Marginal Inlet Level